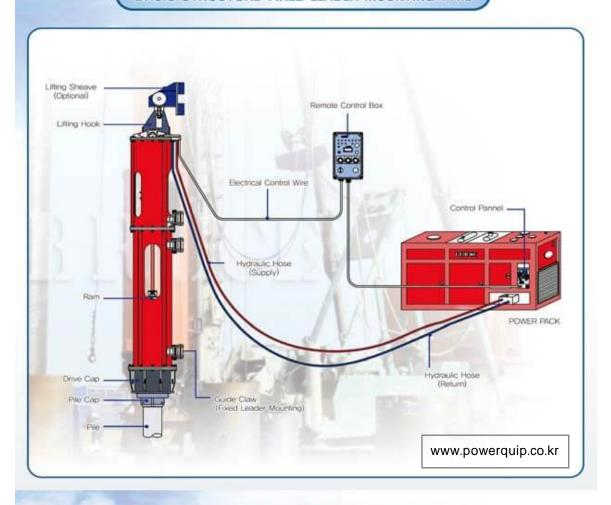
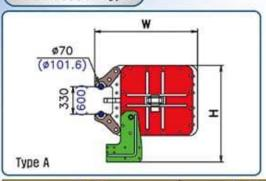
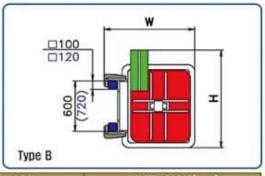
## BASIC STRUCTURE-FIXED LEADER MOUNTING TYPE



## HAMMER MOUNTING TYPE & DIMENSION

## **Fixed Leader Type**





TYPE	GUIDE SHAPE	DIMENSION(mm)
TYPE "A"	ROUND	Φ70 X 330
		Φ101,6 X 600
TYPE "B"	SQUARE	□ 60 X 500
		□ 80 X 400
		□ 80 X 600
		□ 90 X 515
		□ 100 X 600
		□ 120 X 720

- Other dimension and type can be modified,
  Long pile skirt & Offshore Leader for crane suspended are Optional,

Copyright 2021 BRUCE Piling Equipment. All rights reserved. Note to Bruce Piling Equipment Users Restricted Rights

-- Use, duplication or disclosure restricted by Bruce Piling Equipment.